KMT - Kraus Messtechnik GmbH

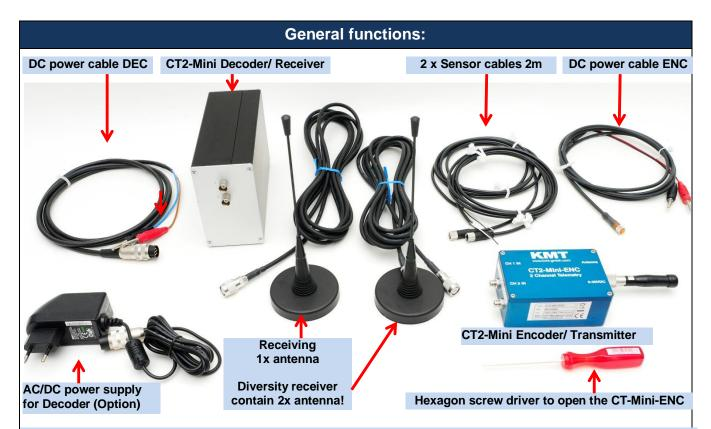
Gewerbering 9, D-83624 Otterfing, Germany, **2** 08024-48737, Fax. 08024-5532 Home Page: http://www.kmt-telemetry.com, Email: info@kmt-telemetry.com



CT2-Mini User manual



INSTRUCTIONS FOR QUALIFIED PERSONNEL ONLY!



CT2-Mini Telemetry system with accessories

CT2-Mini is a 2-channel telemetry system designed for easy mounting onto rotating and moving parts to provide non-contact transmission of measured parameters such as pressure, force, temperature, acceleration and voltage. Also for point to point application like bridge or buildings testing, you can install CT2 Mini instead long cables from the sensor to the Computer.

Sensors inputs are connected via screw on, waterproof connectors. Measured values are prepared in analog format, digitized and transmitted via radio frequencies. Different carrier frequencies are provided, this allows up to four systems to operate in parallel. The complete transmitter assembly is waterproofed to IP65 specifications.

The following sensors can be connected to the system: (STG) Strain gages sensors in full-, and half- bridge configuration (350 ohm or greater), Type K Thermocouples to 1000°C, ICP, potentiometers sensors and capacitive sensors. Voltage inputs of +/-5V and +/-10V are available.

The measured values are processed and output as +/-5V analog signals at the BNC sockets (optional digital output for special PCM interface into a PC) on the stationary receiver.

Resolution of 12 bits is standard; this enables an amplitude dynamic of 72 dB. The analog signal bandwidth is up to 12000Hz (see table). The measurement accuracy is +/-0.25 % (without sensor). The CT2-Mini is suited for operation at ambient temperatures of -20 to +70°C. The transmission distance between transmitter and receiving antenna is of the order of 250* m (*40kbit with10mW transmitting power – non diversity) With diversity only 100m range



Cut off frequency from anit-aliasing filter scanning rate (see red)				
Bit rate	per channel			
40 kbit/s	375 Hz (-3dB) (1428 Hz)			
320 kbit/s	3000 Hz (-3dB) (11428 Hz)			
640 kbit/s	6000 Hz (-3dB) (22857 Hz)			
1280 kbit/s	12000 Hz (-3dB) (45714 Hz)			

Sensor inputs CT2 Mini Transmitting Unit Technical Data (Encoder) Antenna (TNC) CT2-MINI-ENC 2 Channel Telemetry CH 2 IN Unitwist to open the housing

CT-STG-V2:

Sensor: strain gage, > 350 Ohms Bridge completion: full and half bridge

Excitation: 4 VDC (fixed), short-circuit protection

Gain: 250-500-1000-2000 selectable by solder jumpers (CT-STG-V1 only with Gain 200-1000)

Offset Zero adjustment by potentiometer or optional Auto-zero function

(which is not lost by power-off), offset range up to 80% of full scale.

CT-ICP-V2:

Constant current: 4mA (fixed)

Gain: 2x, 4x, 8x, 16x or 32x

Signal bandwidth: 3 Hz to 12000Hz (depended of transmitter!)

CT-POT:

Sensor: Potentiometer Sensor >350 Ohms to 10kOhms

Excitation: 4 VDC (fixed)

CT-TH-K-ISO:

Sensor: thermo-couple, type K (with cold junction compensation)

Temperature measuring range: -50°C to +1000°C (other on request) with galvanic isolation, Accuracy 1%

Signal bandwidth: 0...10 Hz -3dB

CT-PT100:

Sensor: resistance temperature detectors (RTDs) with resistance of 100 ohm

Temperature measuring range: -100°C to +500°C

CT-VOLT:

High-level inputs: +/- 5 Volt or +/- 10 Volt

System Parameters:

Channels: 2

Resolution: 12 bit A/D converter with anti aliasing filter, simultaneous sampling of all channels

Line-of-sight distance with diversity telemetry: 200m with 40kbit, 150m with 320/kbit, 100m with 640kbit, 50m with 1280kibt (free view)

Line-of-sight distance with **non-diversity** telemetry: 500m with 40kbit (free view)

Powering: 10-30 V E

Power consumption: 100 mA at 12V using 2 STG sensors at 350 Ohms

Bit rate	2 Channels
1280 kbit/s	12000 Hz (45714 Hz)
640 kbit/s	6000 Hz (22857Hz)
320 kbit/s	3000 Hz (11428 Hz)
40 kbit/s	375 Hz (1428 Hz)

Analog signal bandwidth:

Transmission: Digital PCM Miller Format

Transmission Power: 10mW

Dimensions: 102 x 68 x 41 mm (without connectors)

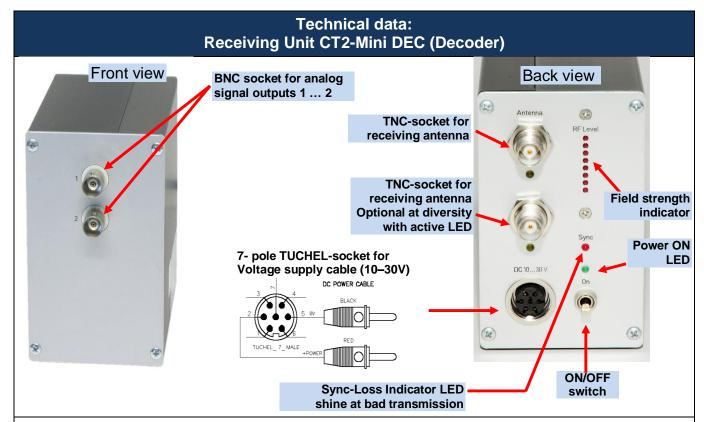
Weight: 0.45 kg without cables

Operating temperature: - 20 ... +70°C

Housing: Aluminum anodized, waterproofed (IP65)

Humidity: 20 ... 80% no condensing
Vibration: 5g Mil Standard 810C, Curve C

Static acceleration: 100g in all directions
Shock: 200g in all directions



System Parameters:

Channel: 2 analog outputs via (BNC) +/-5V

Resolution: 12 bit D/A converter, with smoothing filter

Dynamic: 72dB

Receiver 40kbit standard with not diversity receiver

40kbit, 320kbit, 640kbit and 1280kbit with diversity receiver incl. two receiving antennas!

Power supply input: 10-30 VDC

Current consumption: 300mA at 10V, 100mA at 30V

Frequencies: up to 4 different carrier frequencies available

Dimensions: 105 x 105 x 65mm

Weight: 0.60 kg without cables and antenna

Overall system accuracy between encoder

input and decoder output: +/-0.25% without sensor influences

Environmental

Operating: -20 ... +70°C

Humidity: 20 ... 80% not condensing
Vibration: 5g Mil Standard 810C, Curve C

Static acceleration: 10g in all directions
Shock: 100g in all directions

Connection, STG bridge configuration: CT2-Mini ENC (encoder)



Black = IN -White = IN + Brown = +EXC Blue = --EXC

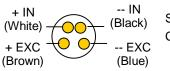


STG module

Type: Strain gage >350 Ohms Excitation: 4 VDC (fixed)


Gain: 200 or 1000

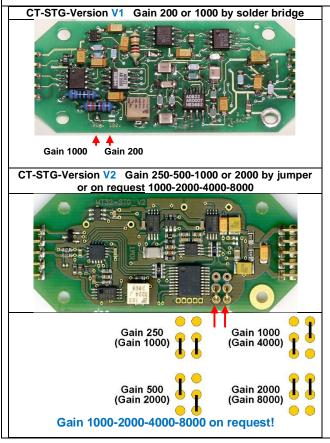
Accuracy +/- 0.25%

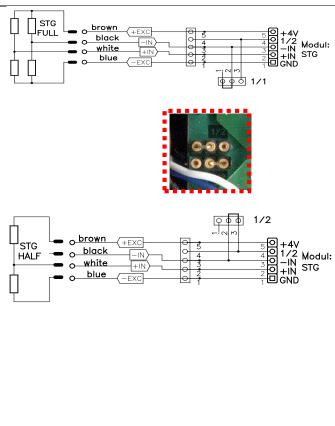












Connection CT-POT:

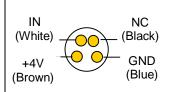


Black = NC* Blue = GND Brown = +4VWhite = IN

*NC= not connected



CT-POT module for potentiometer sensors







CT-POT (=special type off STG)

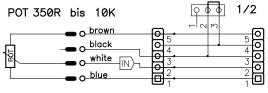
Potentiometer >3500hm Type:

to 10kOhm Excitation: 4 VDC (fixed) Accuracy +/- 0.25%

Attention:
The POT modules must be configured

as a Half Bridge Unit. Don't change offset and gain!! Half bridge setting





Connection CT-Volt module

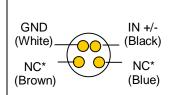


Black = IN +/-White = GND Brown = NC^* Blue = NC^*

*NC= not connected



Sensor socket



Sensor plug CT2-Mini ENC



CT-Volt

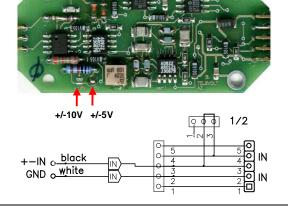
Type: Volt

Range: +/-5 or +/-10V Accuracy +/- 0.25%

Attentions:

At **Volt modules** must plug the plug bridge on Half Bridge Unit. Don't change offset!!

Half bridge setting



Connection CT-ICP module

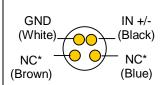


Black = IN +/-White = GND Brown = NC^* Blue = NC^*

*NC= not connected



Sensor socket



Sensor plug CT2-Mini ENC





CT-ICP

Type: **ICP**

Signal bandwidth: 3Hz to (see table) 2x, 4x, 8x, 16x or 32x Gain: **Optional**: 16x,32x,64x,128xor 256x


Constant current: 4mA (fixed)

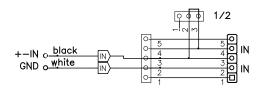
Accuracy +/- 0.25%

Attentions:

At ICP modules must plug the plugbridge on Half Bridge Unit.







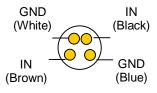
Connection CT-Pt100 module (RTDs)



Black = IN Connected with brown

White = GND Connected with Blue









CT-Pt100

Type: RTD 100 ohm -100 to 500°C Range: Accuracy +/- 0.25%


Attentions:

Version 2016-01

At Pt100 modules must plug the plug bridge on Half Bridge Unit.







Temperature [°C]	Output [V]	Temperature [°C]	Output [V]	Temperature [°C]	Output [V]
-100	-0,997	150	1,500	400	4,004
-50	-0,497	200	2,001	450	4,498
0	0,001	250	2,501	500	4,999
50	0,499	300	3,001		
100	1.000	350	3.501		

7

Connection TH-K ISO Thermo couple

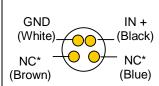


Black = IN +/-White = GND Brown = NC* Blue = NC*

*NC= not connected



Sensor socket



Sensor plug CT2-Mini ENC



CT-THK-ISO - Galvanic isolated!

Type:

Range: -50°C - 1000°C

Bandwidth: 0-20Hz (more on request)

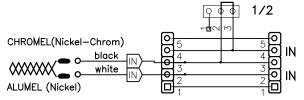
Accuracy +/-1%



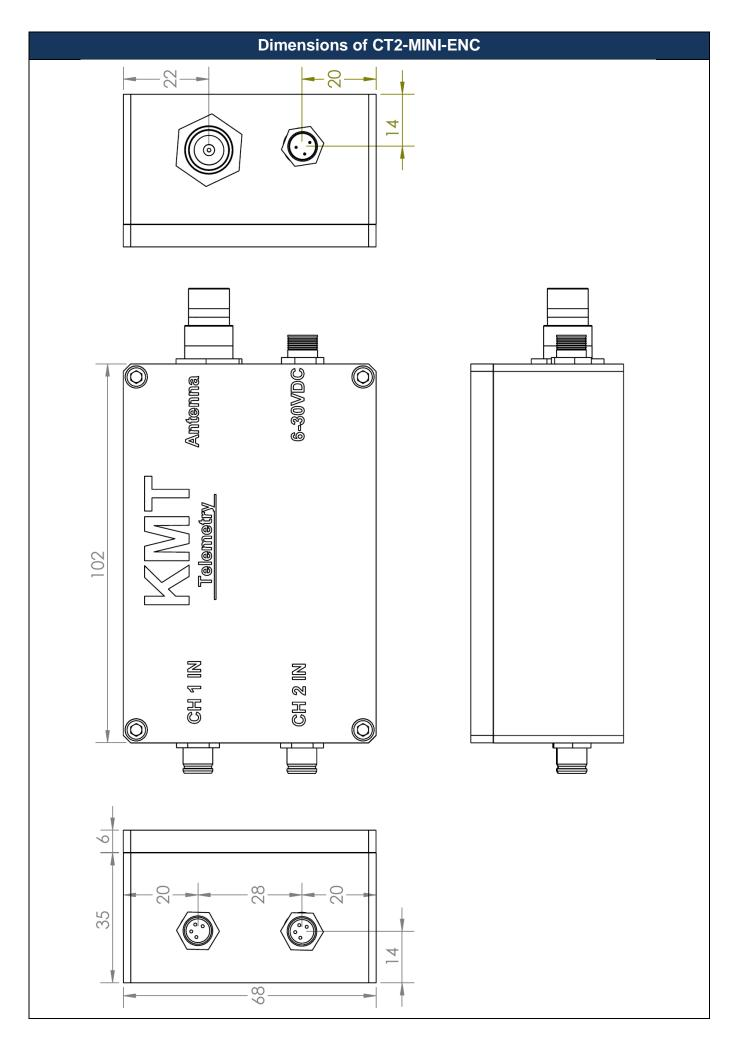
At **Thermo couple** must plug the plug bridge on **Half Bridge Unit.**



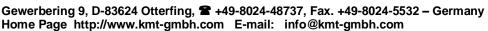




Temperature [°C]	Output [V]						
-50	-0.220	250	1.236	550	2.754	850	4.262
0	0.013	300	1.482	600	3.010	900	4.506
50	0.254	350	1.734	650	3.266	950	4.746
100	0.504	400	1.990	700	3.519	1000	4.980
150	0.752	450	2.242	750	3.700		
200	0.992	500	2.498	800	4.015		



Kraus Messtechnik GmbH





Konformitätserklärung

Declaration of Conformity Declaration de Conformité

Wir

We

KMT - Kraus Messtechnik GmbH

Nous

Anschrift Address

Adress

Gewerbering 9, D-83624 Otterfing, Germany

erklären in alleiniger Verantwortung, daß das Produkt declare under our sole responsibility, that the product declarons sous notre seule responsibilité, que le produit

Bezeichnung

Name Nom Messdatenübertragungssystem

Typ,Modell,Artikel-Nr., Größe Type,Model, Article No.,Taille Type, Modèle, Mo.d'Article,Taille CT2, CT4, CT8, CT16

mit den Anforderungen der Normen und Richtlinien fulfills the requirements of the standard and regulations of the Directive satisfait aux exigences des normes et directives

108/2004/EG

Elektromagnetische Verträglichkeit EMV / EMC

DIN EN 61000-6-3 Ausgabe 2002-8 Elektromagnetische Verträglichkeit EMV Teil 6-3 Fachgrundnorm Störaussendung

DIN EN 61000-6-1 Ausgabe 2002-8 Elektromagnetische Verträglichkeit EMV Teil 6-1 Fachgrundnorm Störfestigkeit

und den angezogenen Prüfberichten übereinstimmt und damit den Bestimmungen entspricht. and the taken test reports und therefore corresponds to the regulations of the Directive et les rapports d'essais notifiés et, ainsi, correspond aux règlement de la Directive.

Otterfing, 30.05.2006

Martin Kraus

Ort und Datum der Ausstellung Place and Date of Issue Lieu et date d'établissement Name und Unterschrift des Befugten Name and Signature of authorized person Nom et signature de la personne autorisée



Kraus Messtechnik GmbH

D-83624 Otterfing - Germany Tel. 08024-48737 - Fax 08024-5532 www.kmt-gmbh.com