KMT - Kraus Messtechnik GmbH

Gewerbering 9, D-83624 Otterfing, Germany, 208024-48737, Fax. 08024-5532 Home Page http://www.kmt-telemetry.com, Email: info@kmt-telemetry.com



User Manual

CTP32-Rotate

32 channel telemetry for rotating applications like wheels or rotors, high signal bandwidth, 16bit, software programmable



INSTRUCTIONS FOR QUALIFIED PERSONNEL ONLY!

- Inputs for STG, POT, TH-K, ICP, VOLT ..
- Simultaneous sampling
- 16 bit resolution
- Software programmable
- Signal bandwidth: 32 x 0-3000Hz
- Battery power up to 5h
- Radio telemetry transmission
- Output analog +/- 10V
- Digital data interface to PC (option)
- Waterproofed ENC housing (IP65)

General functions:



The CTP32-Rotate is a 32-channel telemetry system for rotating applications with integrated signal conditioning for sensor signals, wireless digital transmission and analog reproduction.

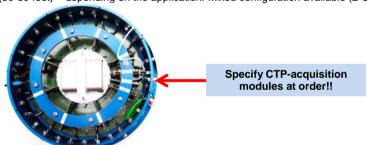
In the encoder/transmitter unit the sensor signals are conditioned, filtered (anti-aliasing) and digitized (16-bit). Simultaneous sampling is provided for all channels. Finally, the PCM encoded data is transmitted via radio frequencies to the receiver.

Various configurations of different sensor modules are available incl. signal conditioning for strain gages (STG), thermocouples type K (TH-K), ICP sensors, potentiometer sensors (POT) and also voltage inputs. Mixed configuration available (2-CH-steps).

All sensor modules are software programmable via LAN-Adapter. The LAN-Adapter has an integrated web interface and enables easy access!

The stationary receiver provides 32 +/-10V analog outputs via Sub-D male socket (option: digital PC interface).

The analog signal bandwidth is 0-190 Hz (320kbit) and up to 0-3000Hz (5000kbit) for 32 channels. The measurement accuracy is <±0.2 % (without sensor). The CTP32-Rotate is specified for operational temperatures from -20° C to +70° C. The maximum distance between transmitter and receiving antenna is approx. 10-20 m (30-60 feet) – depending on the application! Mixed configuration available (2-CH-steps).



Frequency table	Cut off frequency from anit-aliasing filter (-3dB) and sampling rate (see red)
Bit rate	32 CH.
5000kbit	3000 Hz (7812.50Hz)
2500kbit	1500 Hz (3906.25 Hz)
1250kbit	750 Hz (1953.125 Hz)
625kibt	375 Hz (976.56 Hz)
312.5kbit	190 Hz (488.28 Hz)

Truck wheel

(C) Copyright by Porsche


CAR wheel





CTP32-Rotate Transmitting Unit Technical Data (Encoder)





Encoder in IP65 Aluminum housing

Encoder inside

CTP acquisition modules (rotor side)



Acquisition module for 2 strain Full, half and quarter bridge (≥350Ω) Fixed excitation 4V DC Offset calibration by auto zero Gain: 125-250-500-1000-2000

Signal bandwidth 0 Hz to 3000Hz*

(*see table of cut-off-frequency)
Resolution 16bit

Accuracy <0.2%
Current consumption with full bridge 350 ohm 75mA



CTP-VOLT V3

Acquisition module for 2x high level Range: $\pm 0,625$ V, $\pm 1,25$ V, $\pm 2,5$ V, ± 5 V, ± 10 V Signal bandwidth 0 Hz to 3000Hz* (*see table of cut-off-frequency) Resolution 16bit

Accuracy <0.2% Current consumption 60mA



CTP-ICP® V3


Acquisition module for 2 ICP sensors

Current EXC. 4mA Gain: 1-2-4-8-16-32

Signal bandwidth 3 Hz to 3000Hz* (*see table of cut-off-frequency) Resolution 16bit

Accuracy < 0.2%


Current consumption 100mA



CTP-TH-K V3

Acquisition module for 2x TH-K Inputs galvanic isolated Range -50 to 1000°C, -50 to 500°C or -50 to 250°C Cut-off filter 30Hz (more on request) Resolution 16bit

Accuracy: 0.2% at 1000°C range Current consumption 110mA



CTP-POT V3

Acquisition module for 2 potisensors

with ≥350Ω ... 10kΩ (typical 1kΩ) Fixed excitation 4V DC Signal bandwidth 0 Hz to 3000Hz* (*see table of cut-off-frequency)
Resolution 16bit

Accuracy < 0.2%

Current consumption about 70mA



CTP-CONTROL V3

Controller 1- 32 acquisition modules Output: PCM

Programmable via LAN adapter Current consumption 40mA, with LAN-adapter 140mA

System Parameters ENCODER:

Channels: 32

16 bit A/D converter with anti-aliasing filter, simultaneous sampling of all channels Resolution:

Line-of-sight distance: up to 20m (depends of application and bit rate)

Powering: Li Ion Accumulator 7.2V, 7800mA capacity up to 6 hours about 1300mA using 32x STG full bridge sensors 350 Ohms Power consumption:

Analog signal bandwidth: See table

Transmission: Digital PCM Miller format - FSK

Transmission Power:

Dimensions: Diameter 250mm, bottom plate diameter 280mm, height 80mm (without antenna), 160 with antenna!

Weight: 3.60 kg without sensor cables and antenna

Operating temperature: - 20 ... +70°C


Housing: Aluminum anodized, waterproofed (IP65)

Humidity: 20 ... 80% no condensing Vibration: 5g Mil Standard 810C, Curve C Static acceleration: 100g in all directions, 1000 RPM

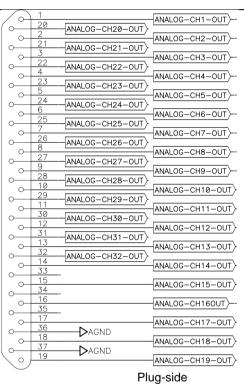
200g in all directions


Technical specifications are subject to change without notice!

CTP-DEC32 Receiver unit for max 32 Channels output via 37 pol. Sub D (radio transmission version via quad receiver 1250 and 5000kbit)









Optional BNC32Box. Connect on 37pol Sub-D

DC POWER CABLE

CTP - DEC32 System Parameters:

Channels: 32 x +/-10V analog outputs via Sub-D male socket

Resolution: 16 bit D/A converter, with smoothing filter Power supply input: 10-30 VDC, power consumption <24 Watt

Analog signal bandwidth: see frequency table
Transmission: Digital PCM Format
Dimensions: 205 x 105 x 65mm

Weight: 1.00kg without cables and antenna Overall system accuracy between encoder input and decoder output: +/-0.2% without sensor influences

Environmental

Operating: -20 ... +70°C

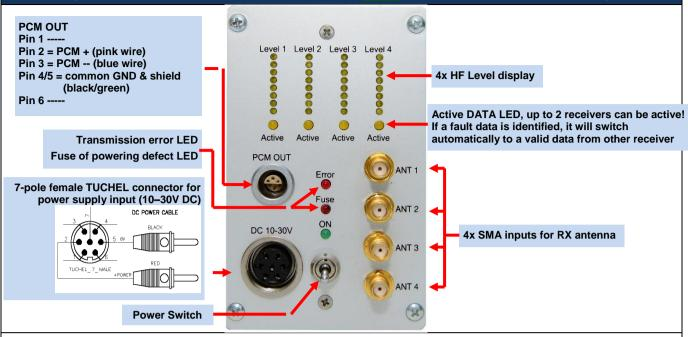
Humidity: 20 ... 80% not condensing


Vibration:

Static acceleration: 10g in all directions
Shock: 100g in all directions

5g

CTP-DEC32 Receiver unit for max 32 Channels output via 37 pol. Sub D (radio transmission version with HF BOX Quad with 4 receiver 1250-5000kbit)





HF BOX Quad System Parameters:

HF receivers 4
Antenna connection SMA
Output PCM
Power supply input: 10-30

Power supply input: 10-30 VDC, power consumption <24 Watt Dimensions: 205 x 105 x 65mm

Weight: 1.050 kg without cables and antenna

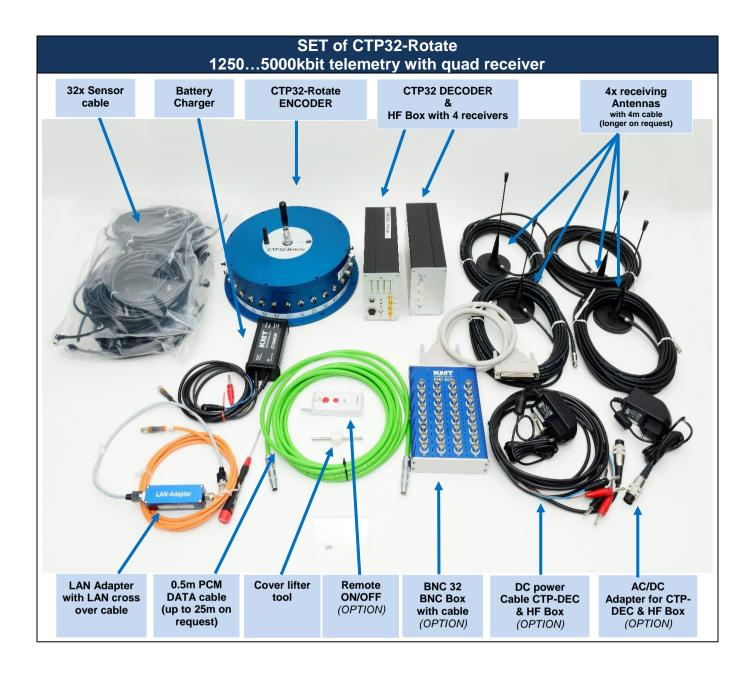
Environmental


Operating: -20 ... +70°C


Humidity: 20 ... 80% not condensing Vibration: 5q

Static acceleration: 10g in all directions

Shock: 100g in all directions








CTP32-Rotate Encoder – How to open device – Normal not necessary, only if you must change modules!





1. Open hexagon screw (2.5mm) with 2mm screw driver


2. Use cover lifter to open the cover carefully






3. Disconnect remote and transmitting antenna carefully!

4. Open 8 nuts from modules holder ring (nut with spring washer!)

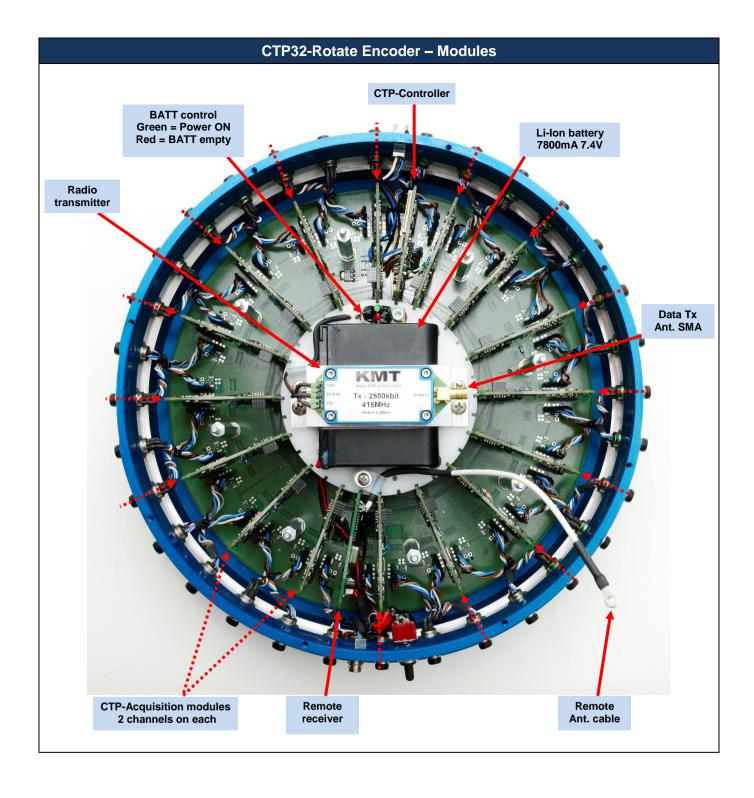





5. Remove holder ring

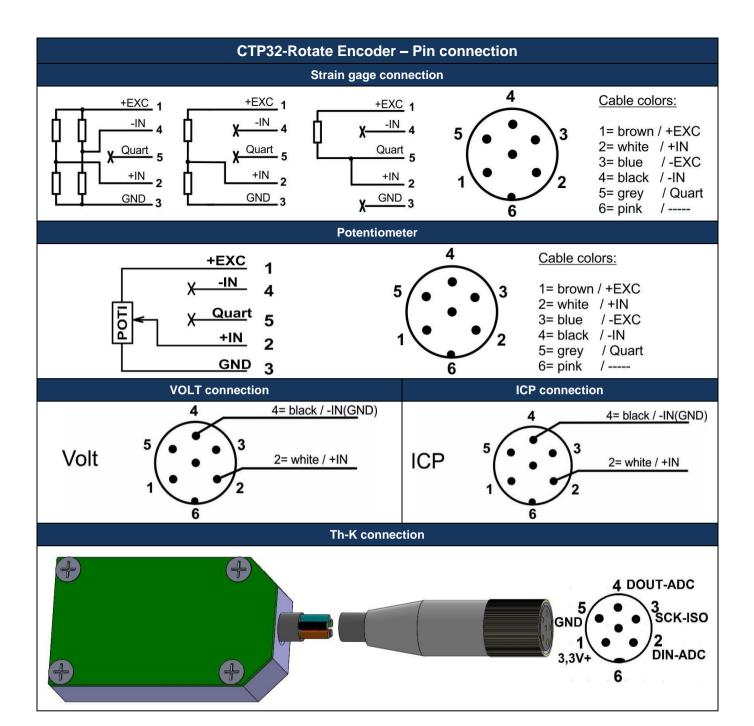
6. Now you can change CTP-Acquisition modules

Take care with connectors of modules. Be sure that all pins are in right in the connection!






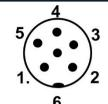




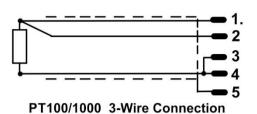
CTP32-Rotate Encoder - Pin connection

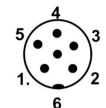
Pt100/1000



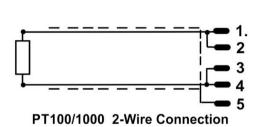


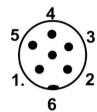
1= brown / +EXC 2= white / +IN 3= blue / -EXC 4= black / -IN 5= grey / Shield 6= pink / NU





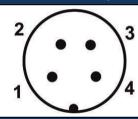
1= brown / +EXC 2= white / +IN 3= blue / -EXC 4= black / -IN 5= grey / Shield 6= pink / NU





1= brown / +EXC 2= white / +IN 3= blue / -EXC 4= black / -IN 5= grey / Shield 6= pink / NU

Setup LAN connection




Cable colors:

1= brown / +6,5V 2= black / RX 3= white / TX 4= blue / -----

Li lon re-chargeable battery with charger unit for CTP32-Rotate





Charge plug at CTP16-Rotate ENC



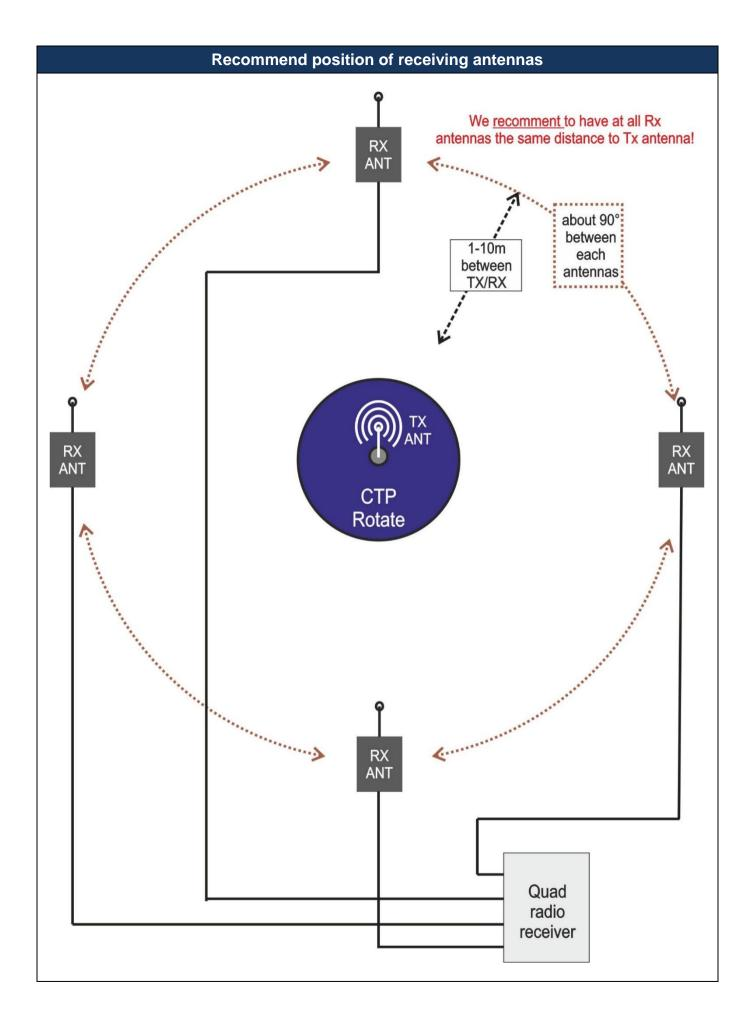
Attention:
Li Ion Accumulator 7.2V 7600mAh has a capacity for about 5-6h. If the green LED indicator is ON, system is power ON

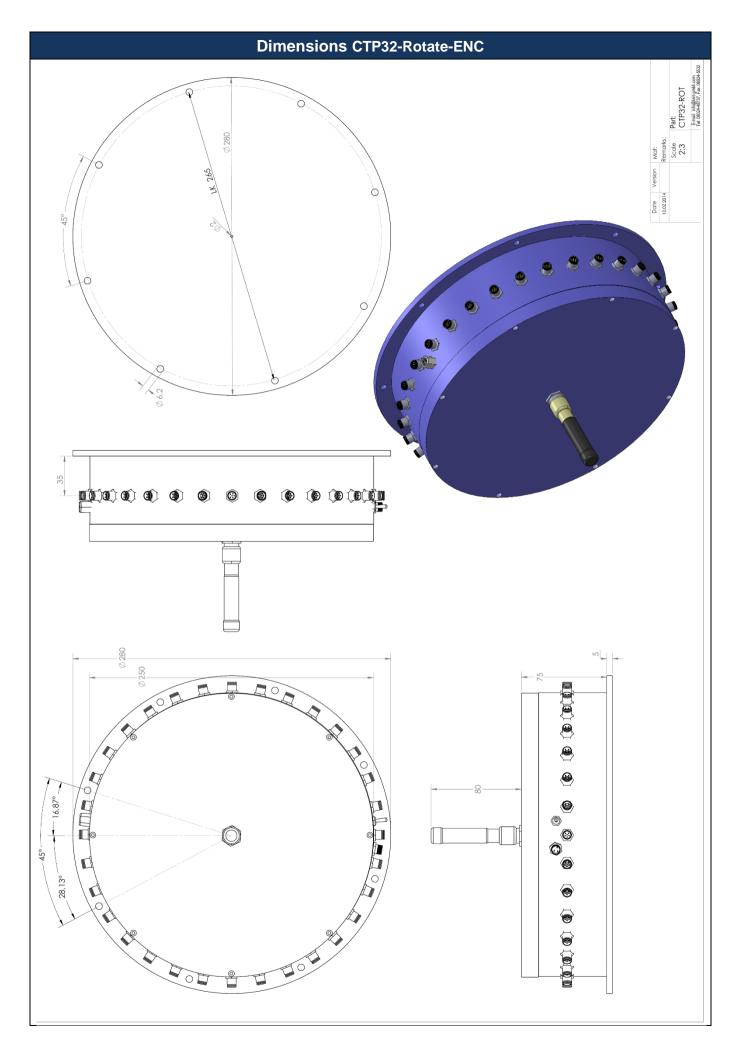
If the red LED indicator is ON, battery is about 90% discharged and the device will switch off after 20-30 minutes!

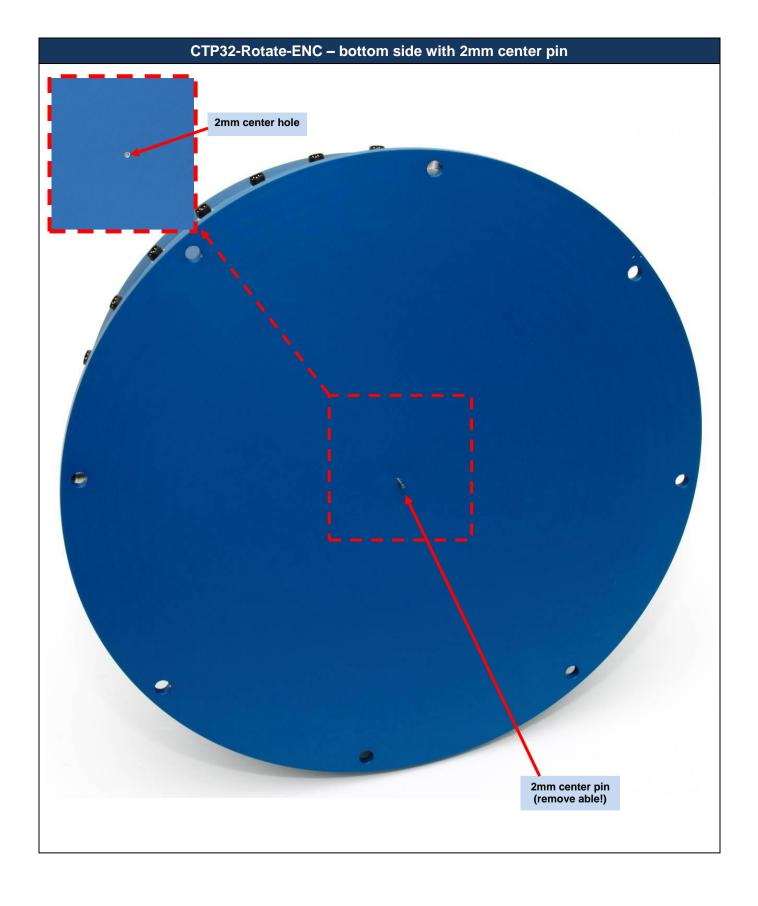


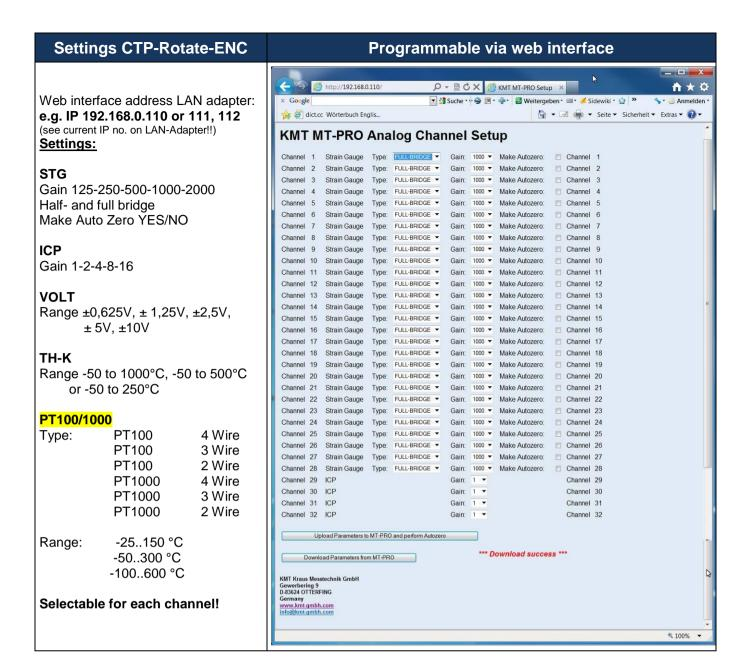
CT-CHARGER XL for CTP-Rotate

- Plug the 3-pole socket (charger) in to the CTP-Rotate
- Plug banana plugs on to a battery or AC/DC power supply with a voltage range of 10-30V, 30 WATT
- Press and hold the switch for 1 second to begin charging. The battery will now charge. Charge time 8 hours!







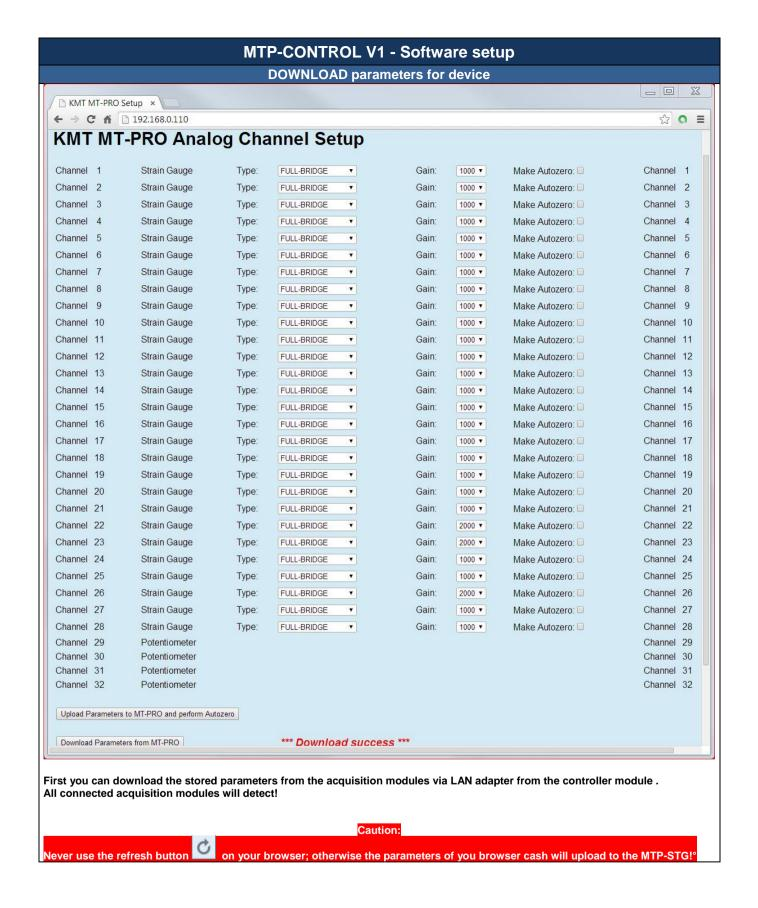


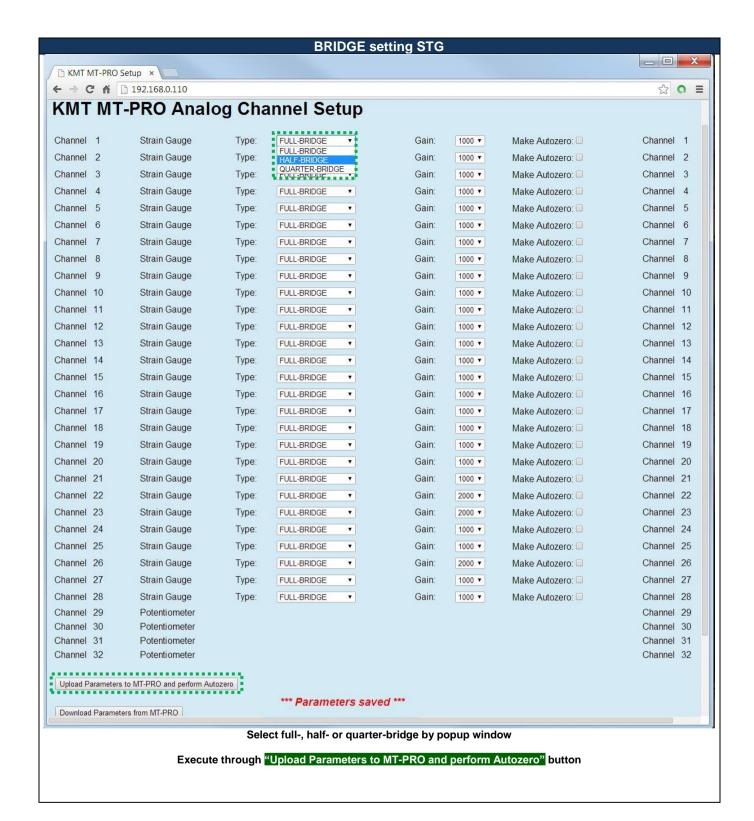
CTP ENCODER Software setup via LAN-Adapter and notebook

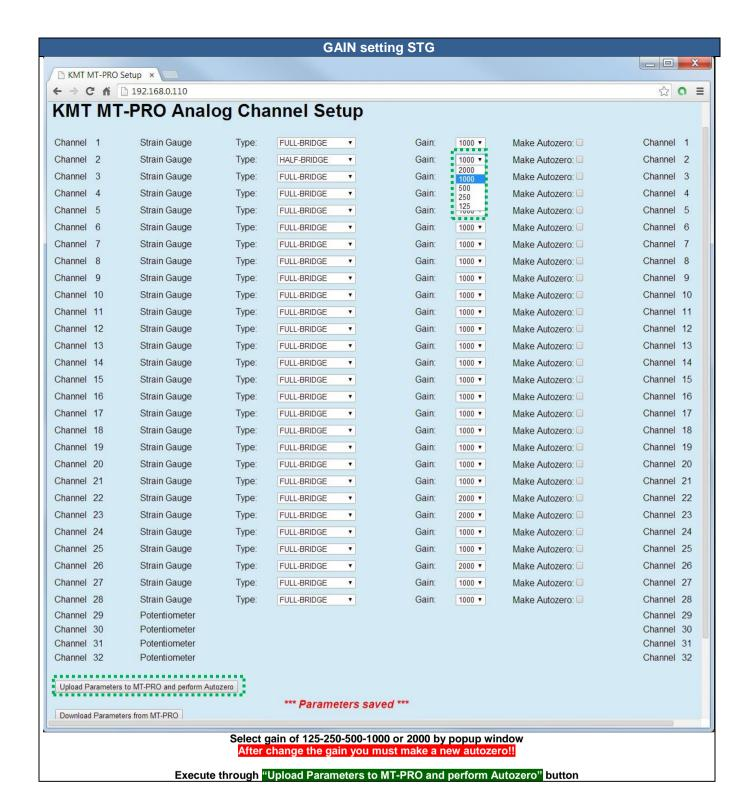


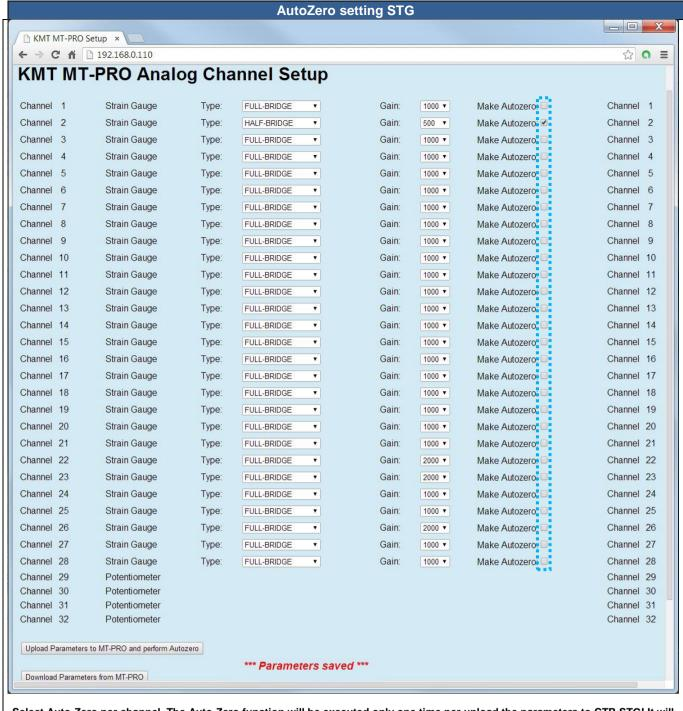
- 1) Power ON the CTP32-Rotate ENCODER
- 2) Connect the LAN-Adapter on the SETUP connector of CTP32-Rotate ENCODER
- 3) Adjust your notebook to manual on e.g. IP 192.168.0.100 (see current IP no. of LAN-Adapter!!)
- 4) Connect LAN-Adapter with your notebook via cross-over LAN cable
- 5) Open e.g. Pinternet Browser and enter IP address 192.168.0.110 of LAN-Adapter
- 6) Now you get access on the web-interface and can adjust the CTP acquisition module











Select Auto-Zero per channel. The Auto-Zero function will be executed only one time per upload the parameters to CTP-STG! It will be stored also after power off in the CTP-STG until you make a new Auto-Zero on this channel!

Execute through "Upload Parameters to MT-PRO and perform Autozero" button